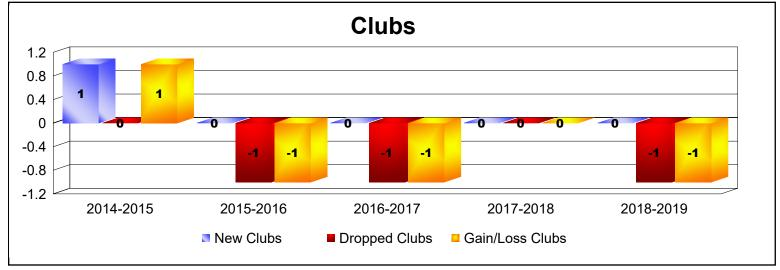
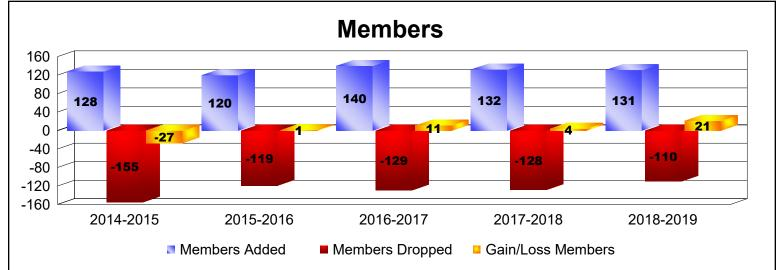
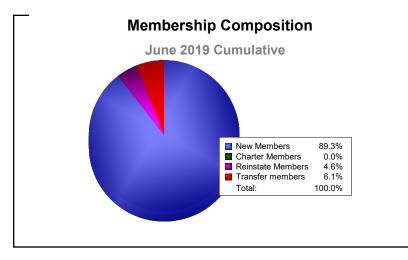
District A 2

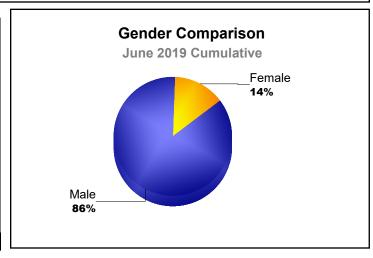
As of June 2019 Cumulative

Year	New Clubs	Dropped Clubs	Gain/ Loss Clubs	New Members	Charter Members	Reinstate Members	Transfer Members	Total Member Added	Total Members Dropped	Gain/ Loss Members
2014-2015	1	0	1	97	22	3	6	128	-155	-27
2015-2016	0	-1	-1	105	1	2	12	120	-119	1
2016-2017	0	-1	-1	122	1	6	11	140	-129	11
2017-2018	0	0	0	125	0	2	5	132	-128	4
2018-2019	0	-1	-1	117	0	6	8	131	-110	21
Average	0	-1	0	113	5	4	8	130	-128	2









MBR0065 Page 1 of 1 10/23/2019 1:29:18PM